INCARCERATED PERSONS IN NEW JERSEY CORRECTIONAL INSTITUTIONS ON JANUARY 1, 2024, BY TOTAL TERM AT ADMISSION

Total term at admission is the total maximum term imposed for each incarcerated person at the time of commitment from the community or from parole. This includes the aggregate term for those admitted with multiple sentences. Additional sentences received following initial admission are not reflected or included in the data.

ADMISSION												
Total Term	Total		Male IPs		Edna N	/Iahan	RCRP, County	y Jails, CHR	Interstate Corrections Compact			
	#	%	#	%	#	%	#	%	#	%		
TOTAL IPs	12,978	100%	11,176	100%	386	100%	1,140	100%	276	100%		
1-2 Years	802	6%	686	6%	26	7%	79	7%	11	4%		
3 Years	1,140	9%	911	8%	51	13%	142	12%	36	13%		
4 Years	576	4%	479	4%	26	7%	60	5%	11	4%		
5 Years	2,230	17%	1,793	16%	50	13%	344	30%	43	16%		
6 Years	458	4%	372	3%	13	3%	69	6%	4	1%		
7 Years	650	5%	552	5%	23	6%	64	6%	11	4%		
8-9 Years	649	5%	542	5%	18	5%	76	7%	13	5%		
10 Years	818	6%	703	6%	18	5%	82	7%	15	5%		
11-14 Years	736	6%	637	6%	23	6%	66	6%	10	4%		
15 Years	444	3%	392	4%	20	5%	22	2%	10	4%		
16-20 Years	922	7%	829	7%	29	8%	50	4%	14	5%		
21+ Years	2,144	17%	1,978	18%	65	17%	53	5%	48	17%		
Life With Parole	878	7%	837	7%	15	4%	1	0%	25	9%		
Life Without Parole	102	1%	98	1%	2	1%	0	0%	2	1%		
Not Coded	429	3%	367	3%	7	2%	32	3%	23	8%		

INCARCERATED PERSONS IN NEW JERSEY CORRECTIONAL INSTITUTIONS BY TOTAL TERM AT ADMISSION

- The median term for all incarcerated persons is 7 years.

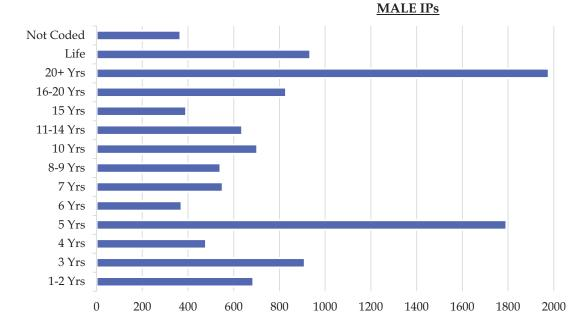
- Thirty-seven percent (36.5%) of all incarcerated persons in the NJDOC are serving terms of 1-5 years.

- Fourteen percent (13.5%) of all incarcerated persons in the NJDOC are serving terms of 6-9 years.

- Forty-seven percent (46.5%) of all incarcerated persons in the NJDOC are serving terms of 10 years or more, which includes 878 IPs serving life and 102 serving life without parole sentences.

Prison Complex Incarcerated Persons by Total Term at Admission

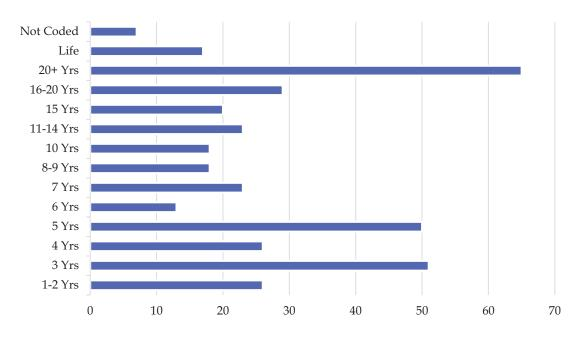
Institution	Total	1-2 Years	3 Years	4 Years	5 Years	6 Years	7 Years	8-9 Years	10 Years	11-14 Years	15 Years	16-20 Years	20+ Years	Life With Parole	Life Without Parole	Not Coded
ADTC	386	0	22	8	37	17	35	33	45	49	46	51	40	3	0	0
	100%	0%	6%	2%	10%	4%	9%	9%	12%	13%	12%	13%	10%	1%	0%	0%
Bayside	1,265	122	150	69	245	58	88	69	100	89	33	83	85	23	0	51
	100%	10%	12%	5%	19%	5%	7%	5%	8%	7%	3%	7%	7%	2%	0%	4%
East Jersey	1,247	16	25	18	46	5	18	15	36	51	57	169	603	180	1	7
	100%	1%	2%	1%	4%	0%	1%	1%	3%	4%	5%	14%	48%	14%	0%	1%
Garden State	1,011	62	190	49	318	55	69	60	51	31	23	36	24	0	0	43
	100%	6%	19%	5%	31%	5%	7%	6%	5%	3%	2%	4%	2%	0%	0%	4%
Midstate	631	53	66	31	159	39	49	45	38	33	21	28	35	10	0	24
	100%	8%	10%	5%	25%	6%	8%	7%	6%	5%	3%	4%	5%	2%	0%	3%
NJ State Prison	1,320	30	33	12	59	8	17	12	21	24	9	37	548	397	96	17
	100%	2%	3%	1%	4%	1%	1%	1%	2%	2%	1%	3%	42%	30%	7%	1%
Northern State	2,055	148	145	120	313	72	112	97	151	144	79	191	311	112	0	60
	100%	7%	7%	6%	15%	4%	5%	5%	7%	7%	4%	9%	15%	5%	0%	3%
South Woods	3,261	255	280	172	616	118	164	211	261	216	124	234	332	112	1	165
	100%	8%	9%	5%	19%	4%	5%	6%	8%	7%	4%	7%	10%	3%	0%	5%
Total Male IPs	11,176 100%	686 6%	911 8%	479 4%	1,793 16%	372 3%	552 5%	542 5%	703 6%	637 6%	392 3%	829 7%	1,978 18%	837 7%	98 1%	367 3%
				_,,		- / -	- , -					. , .		- ,-		
Edna Mahan	386 100%	26 7%	51 13%	26 7%	50 13%	13 3%	23 6%	18 5%	18 5%	23 6%	20 5%	29 8%	65 17%	15 4%	2 1%	7 2%
		74.0	0.00		1012	207					44.0	050	9.469	050	400	071
Total Prison Complex	11,562 100%		962 8%	505 4%	1,843 16%	385 3%	575 5%	560 5%	721 6%	660 6%	412 4%	858 7%	2,403 18%	852 7%	100 1%	374 3%



- The median term for male IPs is 8 years.
- Thirty-five percent (34.6%) of all male IPs are serving sentences of 5 years or less.
- Thirty-three percent (33.4%) of all male IPs are serving sentences of 16 years or more, with 837 serving Life With Parole and 98 serving Life Without Parole.

- The median term for IPs at Edna Mahan is 7 years.
- Forty percent (39.6%) of the IPs at Edna Mahan are serving sentences of 5 years or less.
- Twenty-nine percent (28.7%) of the IPs at Edna Mahan are serving sentences of 15 years or more, with 11 serving Life With Parole and 2 serving Life Without Parole.

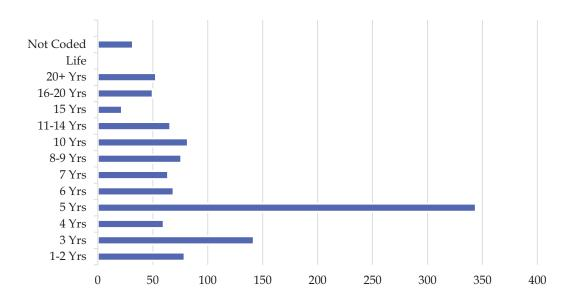
EDNA MAHAN



Institution	Total	1-2 Years	3 Years	4 Years	5 Years	6 Years	7 Years	8-9 Years	10 Years	11-14 Years	15 Years	16-20 Years	20+ Years	Life With Parole	Life Without Parole	Not Coded
Central Medical Unit	3	0	0	0	0	0	0	0	1	0	0	0	2	0	0	0
	100%	0%	0%	0%	0%	0%	0%	0%	25%	0%	0%	0%	50%	0%	0%	0%
County Jail	167	40	33	10	28	10	6	3	0	4	2	2	0	0	0	29
	100%	24%	20%%	6%	17%	6%	4%	2%	0%	2%	1%	1%	0%	0%	0%	17%
RCRP	970	39	109	50	316	59	58	73	81	62	20	48	51	1	0	3
	100%	4%	11%	5%	33%	6%	6%	8%	8%	5%	2%	5%	5%	0%	0%	0%
Total RCRP, County	1,140	79	142	60	344	69	64	76	82	66	22	50	53	1	0	32
Jails, CHR	100%	7%	12%	5%	30%	6%	6%	7%	7%	6%	21⁄0	4%	5%	0%	0%	3%

Incarcerated Persons In RCRP, County Jails, and CHR by Total Term at Admission

RCRP, COUNTY JAILS, CHR



- The median term for IPs housed in RCRP, County Jails, and CHR is 5 years.
- Fifty-five percent (54.8%) of IPs housed in RCRP, County Jails, and CHR are serving terms of 5 years or less.